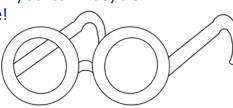
Grandaps's glasses

You will need:

- Cardboard. Try to reuse an empty cereal container, shoe box or any cardboard box you can recycle.
- Glasses template. Choose your favourite!
- Coloured pencils, markers
- Scissors, Tape and/or glue
- Glitter

How to do it?

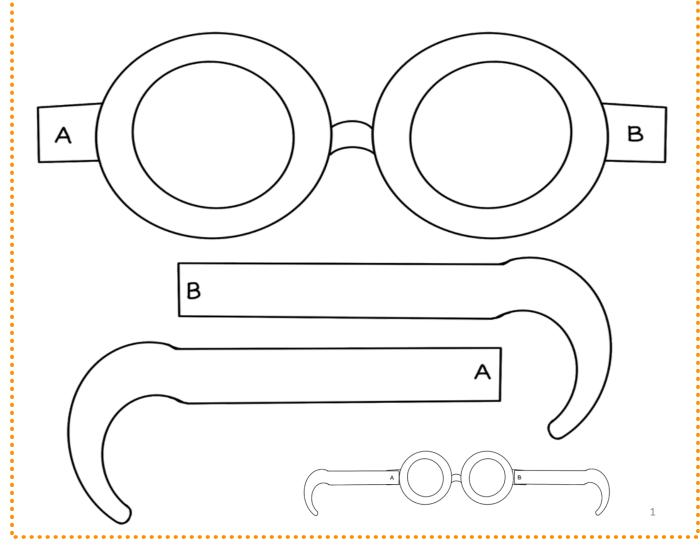


Welels

1. Colour and decorate the glasses template (maybe with some glitter?)

- 2. Glue them onto cardboard to make them firmer, and cut out
- 3. Glue the side pieces A with A and B with B
- 4. Ready to wear!

Extra idea: Make a photo call with this funny glasses and your family and friends! Add some gigs and accessories to have more fun!

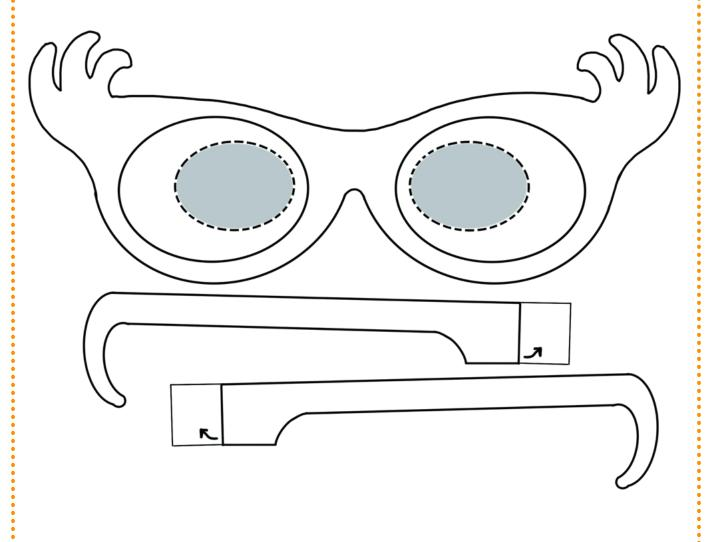


FUNNY GLASSES extra templates

How to do it?

- 1. Colour and decorate the glasses template (maybe with some glitter?)
- 2. Glue them onto cardboard to make them firmer, and cut out
- 3. Glue the side pieces
- 4. Ready to wear!

Extra idea: Make a photo call with this funny glasses and your family and friends! Add some gigs and accessories to have more fun!



Welels

